

PRODUCT CATALOG



CONTACT US AT:

805.648.5171 E THOMPSON VD, VENTURA, CA 93001

WWW.CAMPERCENTERVC.COM

CAMPER CENTER



ABOUT US

Welcome to Camper Center, your trusted destination for premium truck accessories, RV Storage and Service.

With over five decades of industry expertise, Camper Center has evolved into a beacon of quality and innovation. Established in 1966, our journey began with a commitment to meeting the diverse needs of truck enthusiasts, and this dedication remains the cornerstone of our business.

At Camper Center, we believe in delivering accessories that not only meet but exceed expectations. Our curated selection showcases a blend of durability, functionality, and style, ensuring that your truck not only performs at its best but also stands out on the road.

Discover the Camper Center essence—where tradition seamlessly intertwines with innovation, and your trucking journey is our primary focus.

Thank you for choosing Camper Center!

Regards,

The Camper Center Jeam

TABLE OF CONTENT







CAMPER CENTER PACKAGES

Customized Camper Shells.





CAMPER SHELLS

Standard Camper Shells whitout customization.



PAGE 20-23

TONNEAU COVERS

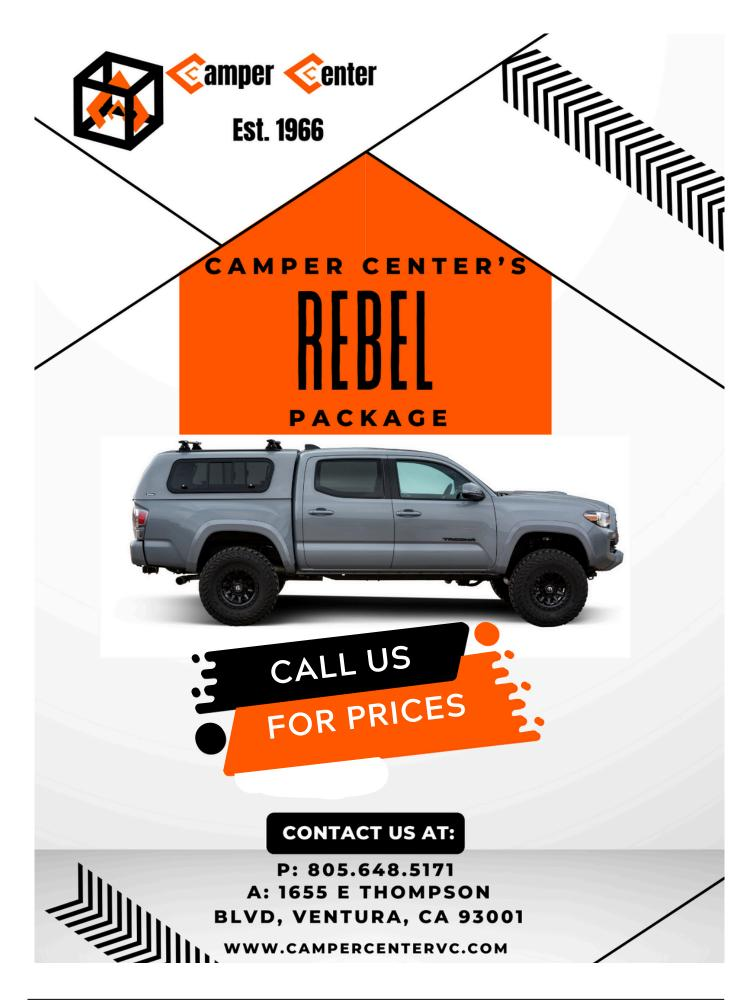
Tonneau covers that adapt to your style and needs.





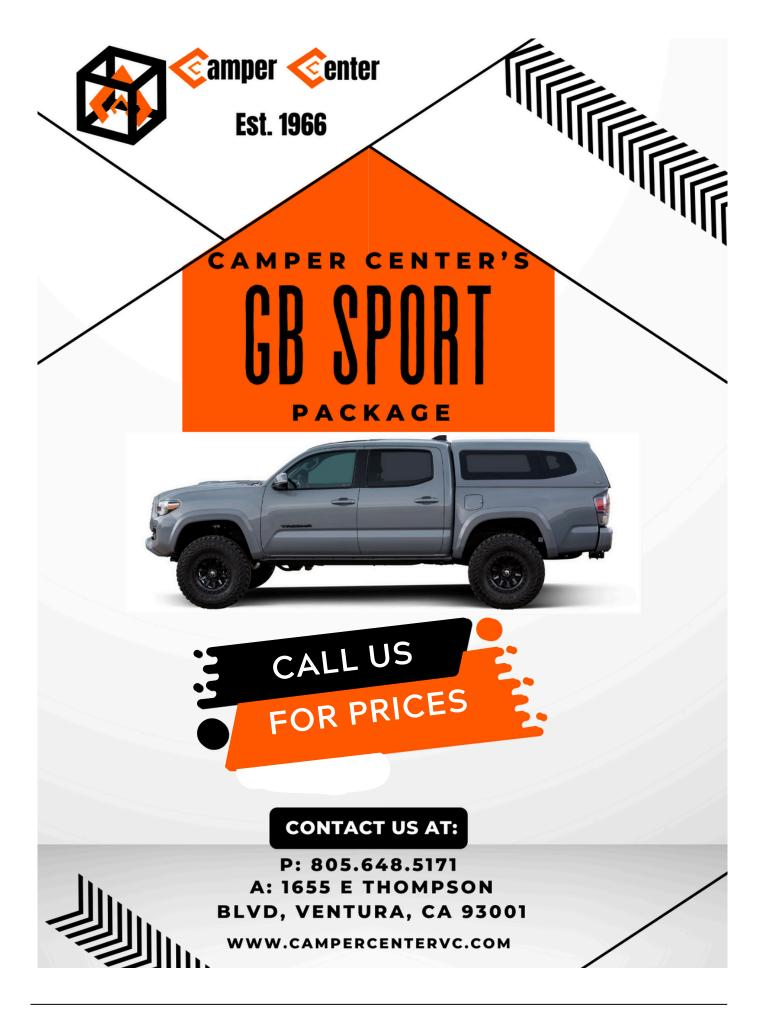


Everything regarding Cargo Management





-DOUBLE INSULATED HONEYCOMB REINFORCED ROOF. -LIFETIME WARRANTY ON PAINT AND STRUCTURE.





PACKAGE ALSO INCLUDES:

-ALL GLASS TAILGATE DOOR. -SNUGRUG HEADLINER. -BUILT-IN LED BRAKE LIGHT. -BATTERY DOME LIGHT. -PAINTED FINISHED EDGE. -TINTED GLASS. -DOUBLE INSULATED HONEYCOMB REINFORCED ROOF. -LIFETIME WARRANTY ON PAINT AND STRUCTURE.







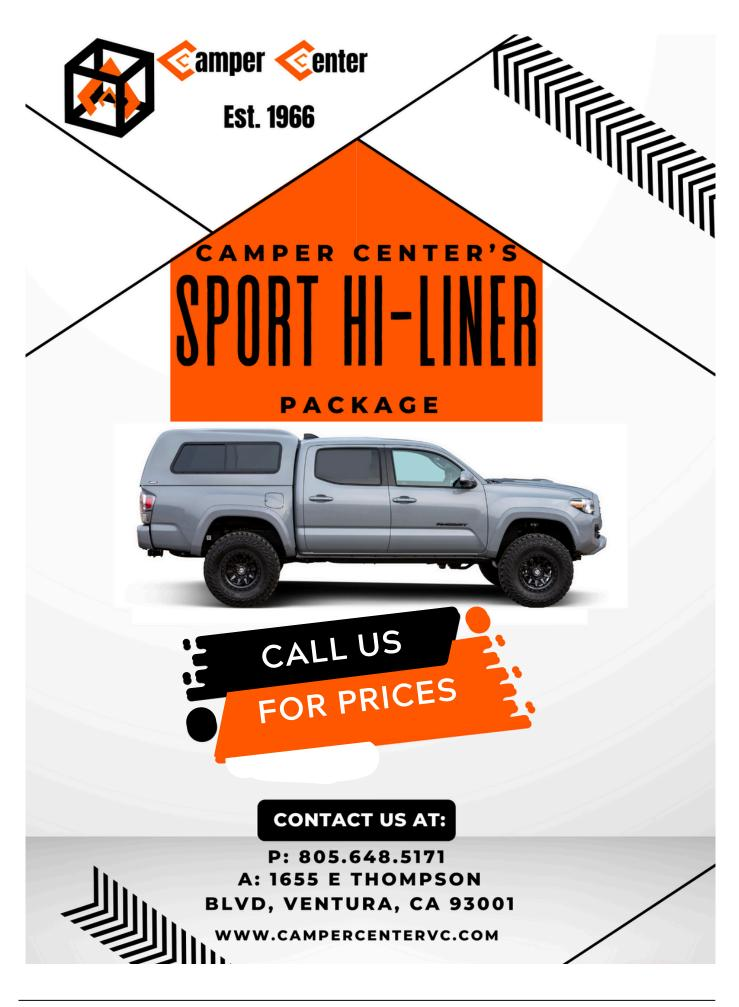
-LIFETIME WARRANTY ON PAINT AND STRUCTURE.













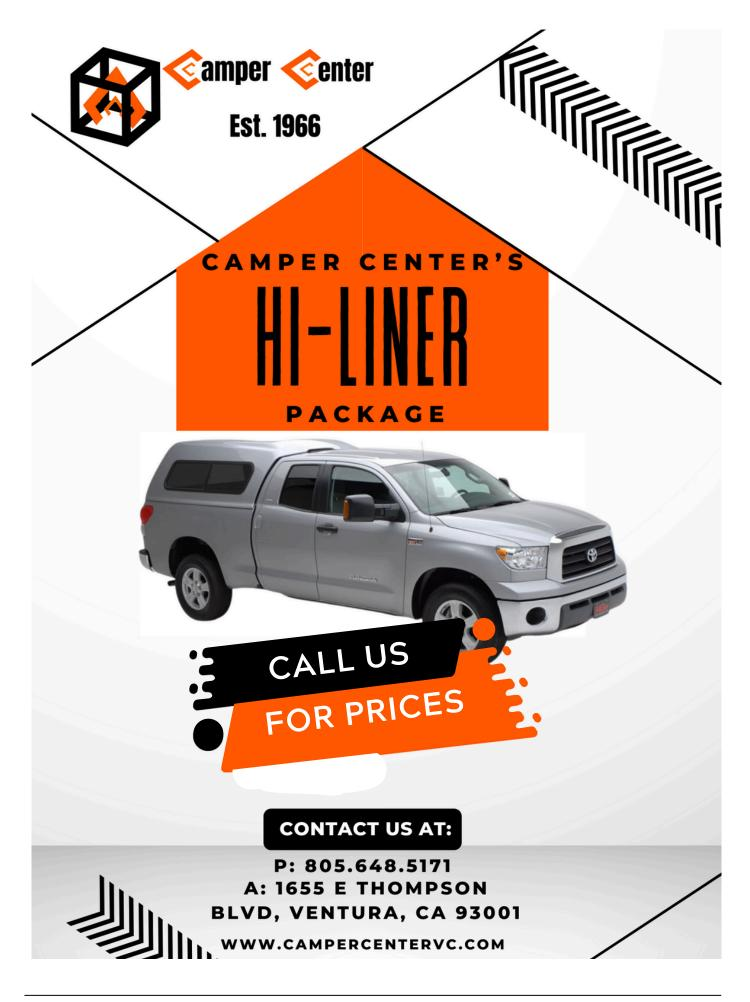
PACKAGE ALSO INCLUDES:

-ALL GLASS TAILGATE DOOR. -SNUGRUG HEADLINER. -BUILT-IN LED BRAKE LIGHT. -BATTERY DOME LIGHT. -PAINTED FINISHED EDGE. -TINTED GLASS. -DOUBLE INSULATED HONEYCOMB REINFORCED ROOF. -LIFETIME WARRANTY ON PAINT AND STRUCTURE.



SLIDING SIDE

WINDOWS





PACKAGE ALSO INCLUDES:

-ALUMINUM FRAMED WINDOWS. -BUILT-IN LED BRAKE LIGHT. -BATTERY DOME LIGHT. -TINTED GLASS. -PAINTED FINISHED EDGE. -TINTED GLASS. -DOUBLE INSULATED HONEYCOMB REINFORCED ROOF. -LIFETIME WARRANTY ON PAINT AND STRUCTURE.







-PAINTED FINISHED EDGE.

-DOUBLE INSULATED HONEYCOMB REINFORCED ROOF. -LIFETIME WARRANTY ON PAINT AND STRUCTURE.



CAMPER SHELLS





REBEL

SKU 56TT22RT

Front window: Radius Framed. Side windows: Radius Sliding. Lock: Flushed Key.

Call us for Prices



GB Sport

Super Sport

SKU 56TT22GBS

Front window: Radius Framed. Side windows: Pop-out. Lock: Flushed Key.

Call us for Prices



Xtra Vision Front window: Rad

SKU 56TT22SS

Front window: Radius Framed. Side windows: Pop-out. Lock: Flushed Key.

Call us for Prices

SKU 56TT14XV

Front window: Radius Framed. Side windows: Oversized Sliders. Lock: Flushed Key.

Call us for Prices



CAMPER SHELLS





Sport Hi-Liner SKU 66TT22SHL

Front window: Radius Framed. Side windows: Radius Sliding. Lock: Flushed Key.

Call us for Prices





SKU 56TT22CH

Front window: Radius Framed. Side windows: Radius Sliding. Lock: Flushed Key.

Call us for Prices

TONNEAU COVERS BAK INDUSTRIES





BAKFLIP MX4 SKU 448446

2 Folds / 3 Panels Material : Aluminum The BAKFlip MX4 has features, including matte-finished cab corner caps, clamps, and elevator bolts for a more streamlined look and feel.

CALL US FOR PRICES

BAKFLIP G2 SKU 226446

2 Folds / 3 Panels Material: Aluminum The BAKFlip G2, is the smartest investment when you need full bed access and maximum cargo protection.



CALL US FOR PRICES



REVOLVER X4TS SKU 226446

Material: Aluminum/ Vinyl Hard Roll-Up Black Matte As the premium Revolver X4s PLUS integrated T-Slot rails that support various racks, carriers, and cargo accessories.

CALL US FOR PRICES

TONNEAU COVERS RETRAX





RETRAX EQ

Remote Control Lock Material : Aluminum The Retrax EQ incorporates built-in Bluetooth technology, allowing control through the Retrax Phone App (iOS/Android), and can be operated with the OEM key fob.

CALL US FOR PRICES

RETRAXPRO XR

Key Lock

Material : Aluminum

combines industrial strength aluminum construction with an incredibly resilient matte finish. The XR Series optimizes cargo capacity with the cover open or closed, providing the ultimate versatility in cargo management.







RETRAXONE MX

Key Lock

Material : Polycarbonate Plastic. This low-profile design incorporates a front cover that is flush with the truck bed cover, which streamlines the overall appearance and provides a firm, dependable seal to help to keep the truck bed dry.

CALL US FOR PRICES

TONNEAU COVERS ROLL N' LOCK





A SERIES SKU BT532A

Tailgate Handle Lock Material : Aluminum.

The A-Series is an all-aluminum, lowprofile, retractable bed cover that is a simple and seamless truck bed cover solution. It provides you effortless full bed convenience while not missing the mark on impeccable security.

CALL US FOR PRICES



XT SERIES SKU 532A-XT

Tailgate Handle Lock Material : Aluminum. Introducing the A-Series XT Tonneau Cover from Roll-N-Lock: a heavy-duty retractable Tonneau cover that's as stylish as it is secure. These slots accept most T-Slot racks and accessories from Yakima and Thule.

CALL US FOR PRICES

CARGO MANAGEMENT BED SLIDER





SKU 10-7041-CLS BEDSLIDE

1000 Pounds Material : Steel Bedslide is the platform to build your lifestyle and access to your truck bed space. Reach Anything with a Bedslide.

CALL US FOR PRICES

DECKED DRAWERS



DECKED DIY

2 Drawers Material : Plastic DECKED DIY tool box is durable with a 2000 Pound payload and 200 Pound per drawer rating. System includes: Drawerganizer, D-Box, Crossbox and Drawer Dividers.

> CALL US FOR PRICES

RACKS YAKIMA SYSTEMS







COREBAR

Material : Steel Dimension : 50" / 60" / 70"

Combining modern aerodynamics with old-school muscle, the new CoreBar is the first aero bar built with roll-formed steel's strength, utility and durability. The JetFlow™design is wind-tunnel tested to reduce drag for less wind noise and better fuel economy, and the galvanized steel delivers proven loadbearing performance.

The system includes: a pair of tracks, 4 towers, a pair of bars, 4 lock cores, landing pad and installation kit.

CALL US FOR PRICES

JETSTREAM

Material : Aluminum Dimension : 50" / 60" / 70" T-Slot Aerodynamic Roof Rack Crossbars, JetStream's JetFlow design is exceptionally aerodynamic, incredibly strong, lightweight, and really quiet on the move. The root of a modern rack system, it carries a lot and looks good doing it.

The system includes: a pair of tracks, 4 towers, a pair of bars, 4 lock cores, landing pad and installation kit.



RACKS THULE SYSTEMS







PROBAR

Material : Steel Dimension : 42" / 54" / 60" Heavy-duty roof rack system with a unique tri-slot design for fitting of multiple accessories. Flexible Tri-Slot Design Allows Use Of A Range Of Load Accessories. Independently Or In Combination Upper And Rear T-Tracks Are For Fast Installation/Removal Of Accessories, Lower T-Track Is For Connection To Roof. The system includes: 4 easy-to-install load carrier feet and 2 Thule ProBar load bars.

CALL US FOR PRICES

EVO WINGBAR

Material : Aluminum Dimension : 42" / 54" / 60" Aerodynamic roof rack system for an exceptionally quiet ride. Its large loading area makes it compatible with a wide range of accessories and carriers. Ensures minimal noise and lower fuel consumption due to it aerodynamic design. It carries loads up to 220 lbs and has integrated T-tracks for the easy installation of cargo or sports carriers. The system includes: includes 4 I load carrier feet and 2 Thule WingBar Evo load bars.

CALL US FOR PRICES

RACKS RACK-IT





SERIES 1000

Material: Aluminum engineered with hand-loaded construction materials in mind, with the Fully Welded one-piece design providing maximum strength while reducing install time and delivering one of the quietest rides on the market.

SKU AL1000TA



PRICES



SERIES 2000

Material : Steel Pipe

Versatility of protected rear hand loading, as well as the ability to load large materials from the side via a forklift.

SKU ST2000TA

SERIES 3000

Material : Steel Pipe

The 3000 Series offers maximum strength to haul recreational equipment, construction materials, and anything else you need to load and go.

SKU ST3000TA

RACKS RACK-IT MODULAR





SERIES 2000

Material : Steel Pipe

Delivers the same reliable strength you expect from a Rack-it. Manufactured with Schedule 10 American steel, this rigid metal with a .120 wall is the strongest and most durable metal used for truck Racks, providing reliable support for whatever you throw at it

CARGO MANAGEMENT THULE

CALL US FOR

PRICES



THULE FORCE

Material : Hardy ABS plastic Dimension : L / XL / XXL

Is designed to carry loads of all sizes and shapes - easily and securely. DualSide opening provides easy access to all areas of the box

CALL US FOR PRICES

TOOL BOX WEATHERGUARD





CROSSOVER - SADDLEBOX

Material : Aluminum. Dimension : L 20 1/2" /W 72" /H 24"

The box features the new push button lock that can code multiple boxes on a truck or entire

fleet to the same key.

CALL US FOR PRICES



CHEST

Material : Aluminum. Dimension : L 20 1/4" /W 55" /H 19 1/4" All purpose chests sit below your truck bed rail to accommodate Tonneau covers, lids, and truck caps.

CALL US FOR PRICES

LO-SIDE BOX

Material : Aluminum. Dimension : L 56 1/4" /W 16 1/2" /H 13" The box is powder coated in a gloss black ARMOR TUF (R) finish ensuring years of dependability.

CALL US FOR PRICES



SINGLE LID LO-SIDE

Material : Aluminum. Dimension : L 41 1/4" /W 16 1/2" /H 13" Lo-Side Truck Tool Boxes Mount Over The Bed Rails Of Your Truck And Keep Critical Tools And Parts At Your Fingertip

CALL US FOR PRICES

FOUND YOUR NEXT FAVORITE ITEM? SCAN THE **QR CODE** TO GET IN TOUCH–WE'RE READY TO ASSIST. HAPPY SHOPPING!



